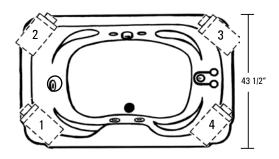


WINCHESTER

LUXURY SERIES MODEL # AI6644HWI





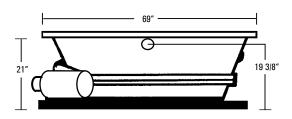


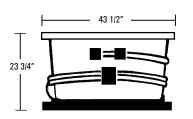














SPECIFICATIONS:

GENERAL SPECIFICATIONS:

69" x 43 1/2" x 23 3/4" **Tub Size**

175 cm x 110 cm x 60 cm

Bathing Well 42" long

27" wide

22" interior depth

Shipping Weight 242 lbs. / 110 kg **Tub Weight Filled** 980 lbs. / 445 kg Gallons to Overflow 97 gal. / 367 L

1 bather: 78 gal. / 295 L Gallons to Operate

2 bathers: 59 gal. / 223 L

ELECTRICAL SPECIFICATIONS:

Pump 1.75 HP: 12 AMP: 110V Requirement 15 AMP; 110V, separate circuit required protected w/ Class A GFCI

1.5 kW; 12.5 AMP; 110V **Optional Heater** Requirement 15 AMP; 110V, separate circuit required protected w/ Class A GFCI **STANDARD EQUIPMENT:**

8 Hydrotherapy Jets including:

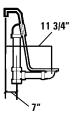
- 4 Full Size Pressure-Flo Hydrotherapy Jets
- 2 Recessed Rotary Massage Jets
- 2 StressEaz Neck & Shoulder Therapy Jets

Aquatic Quality Features:

- 1.75 HP Run-Dry Pump with 20-Minute Timer
- Bath-Side On/Off Electronic Button
- "Quiet Pad" Anti-Vibration Pump Mount for Quiet Pump Operation
- 4 Arm Rests
- Slip Resistant Floor
- Pre-leveled ABS Support Base
- Heat-bent Rigid PVC Piping for Optimum Sanitary Conditions
- Durable, Easy to Clean, Lucite® Cast Acrylic Surface
- Available in 8 Standard No-Charge Colors

UL & IAPMO Listed, Factory Tested

Limited Lifetime Warranty



OPTIONAL EQUIPMENT:

- · Chromatherapy LED Lighting
- Comfort Pillow Oval or Rectangle
- Jet Finish
- Chrome, Polished Brass, Gold, Polished Nickel or Satin Nickel
- Bolt-On Grab Bar
 - White, Biscuit, Chrome, Polished Brass, Gold, Polished Nickel, Satin Nickel or Oil Rubbed Bronze
- 1.5 kW Inline Maintenance Heater
- · Lift & Turn Waste and Overflow
 - Chrome, Polished Brass, Gold, Polished Nickel, Satin Nickel or Oil Rubbed Bronze
- · Cable Drive Waste and Overflow
 - Chrome, Polished Brass, Gold, Polished Nickel, Satin Nickel, Oil Rubbed Bronze or Color Matched (Bone, White and Biscuit Only)
- 2 HP, 3-Speed Run-Dry Pump Upgrade
- **Optional Pump Location**
- Hand Held Jet Chrome or Polished Brass
- **Premium Colors**

All acrylic colors featured by Aquatic match the industry's leading fixture manufacturers.

Fax-On-Demand Document # 1057



The manufacturer accepts a 1/4" variance. There are variations on each tub and specifications are subject to change as we improve upon our product as required. The dimensions needed for site preparation www.aguaticwhirlpools.com 800,555,5324 and structure building should be measured from the tub; Aquatic Industries, Inc. assumes no responsibility for preparatory work,